# **C-CP-A-SQ-49L Series**

LED Canopy Light - Wide Distribution - Small Replaces 100W PSMH





OVER 3000 LUMENS, 100 LUMENS PER WATT & DLC LISTED!

## **EFFICIENT**

- Uses 72% less energy than comparable PSMH fixtures
- Delivers nearly 10% more light than comparable PSMH fixtures

# DURABLE

- Polyester powder-coat finish provides corrosion protection for long-lasting color
- UV-stabilized lens designed to last

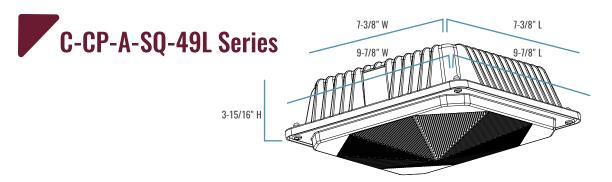
## **RECOMMENDED USE**

- Security
- Entryways
- Perimeter Lighting
- Exterior canopies

## **INPUT VOLTAGE**

Universal (120V through 277V Operation)





Series overview

| DIMENSIONS  | PRODUCT WEIGHT | MOUNTING HEIGHT | SPACING                          |
|---|----------------|-----------------|----------------------------------|
| 7-3/8" <b>L</b> x 7-3/8" <b>W</b> x 3-15/16" <b>H</b><br>9-7/8" <b>L</b> x 9-7/8" <b>W</b> (Outer Edge) | 5.0 lbs.       | 8 to 15 feet    | 1 to 2 times the mounting height |

#### **Fixture Specifications**

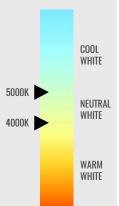
| HOUSING       | Low-copper, die-cast aluminum housing<br>Dark bronze or white polyester powder-coat finish |  |  |
|---------------|--|--|--|
| LENS ASSEMBLY | UV-stabilized acrylic prismatic refractor with self-retaining screws                       |  |  |
| MOUNTING      | 3/4" conduit entry on top for pendant mounting 1/2" conduit entries on two sides           |  |  |

#### **Electrical Performance**

| Electrical Performance |                                |        |                |             | CORRELAT | FD COLOR         |
|------------------------|--------------------------------|--------|----------------|-------------|----------|------------------|
| OPERATING MINIMUM      | LIFESPAN                       | POWER  | TOTAL HARMONIC | DIMMABLE    | TEMPERAT |                  |
|                        | L <sub>70</sub> AT 25°C (77°F) | FACTOR | DISTORTION     | BIIIIIIABEE |          |                  |
| -40°C (-40°F)          | Estimated<br>50,000 Hours      | > 0.9  | < 20%          | No          |          | COOL<br>WHITE    |
| INPUT VOLTAGE          | 120V                           | 208V   | 240V           | 277V        | 5000K 🕨  |                  |
| CURRENT DRAW (Amps)    | 0.30A                          | 0.17A  | 0.15A          | 0.14A       | 4000K    | NEUTRAL<br>WHITE |

### Warranty and Certifications

| Warranty        | Warranty UL Listed |     |
|-----------------|--------------------|-----|
| 5-Year Limited* | Wet Locations      | N/A |



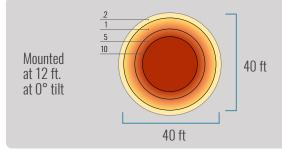




#### **Output Specifications**

| SKU                  | Light Output | <b>Color Temp</b> (see chart) | Power<br>Consumption | Color<br>Accuracy | Replaces  |
|----------------------|--------------|-------------------------------|----------------------|-------------------|-----------|
| C-CP-A-SQ-49L-50K-DB | 4,900 Lumens | Cool White (5000K)            | 36W                  | ≥ 70 CRI          | 100W PSMH |
| C-CP-A-SQ-49L-40K-DB | 4,900 Lumens | Neutral White (4000K)         | 36W                  | ≥ 70 CRI          | 100W PSMH |
| C-CP-A-SQ-49L-50K-WH | 4,900 Lumens | Cool White (5000K)            | 36W                  | ≥ 70 CRI          | 100W PSMH |
| C-CP-A-SQ-49L-40K-WH | 4,900 Lumens | Neutral White (4000K)         | 36W                  | ≥ 70 CRI          | 100W PSMH |

#### **Photometric Diagram**



All published photometric testing performed to IESNA LM-79-08 standards by a NVLAP certified laboratory. Fixture photometry was completed on a single representative fixture.

