HALO

The Halo RL560 is a complete LED Baffle-Trim Module for 5" and 6" aperture recessed downlights; suitable for new construction, remodel and retrofit installation. The RL560 is cULus Listed for use with Halo and All-Pro, and is UL Classified for use with other compatible 5" and 6" housings. The RL560 with integral LED driver offers 120 volt dimming capability. The RL560 lens provides uniform illumination and wet location listing. The die-cast construction makes any housing AIR-TITE for added HVAC savings and code compliance.

Catalog #	Туре
Project	
Comments	Date
Prepared by	

#### **SPECIFICATION FEATURES**

#### **MECHANICAL** Module - Trim

- Module construction includes LED, heat sink, reflector, lens, baffle and trim ring
- Durable die-cast aluminum construction
- · Regressed baffle
- · Heat sink designed to conduct heat away from the LED keeping the junction temperatures below specified maximums, even when installed in insulated ceiling environments
- Halo matte white paint finish
- · Halo satin nickel plated finish

- Regressed lens
- Impact-resistant polycarbonate
- Convex form for lamp-like appearance
- High lumen transmission
- · Diffusing for even illumination

## **MOUNTING**

#### **Torsion Spring Brackets**

· Pre-installed precision formed torsion spring brackets secure torsion springs and adjust to fit 5" or 6" compatible housings

# 5" & 6" Friction Blade Kit

- · Precision formed friction blades included
- Provide alternative to torsion springs for retrofit in 5" and 6" housings without torsion spring mounting tabs.
- Friction blade design allows the RL560 to be installed in any position within the housing aperture (360 degrees).
- Replacement Kit: model RL56CLIP

### **Housing Compatibility** See Housing Compatibility

- Color Temperature (CCT)<sup>†</sup> Options: 2700K, 3000K, and 3500K
- Color Rendering Index (CRI)<sup>†</sup> Options: 83 and 92
- Lumen maintenance: L70 at 50,000 hours projected in accordance with IES TM-21

• LED is a chip on board design consisting of a multiple LED package with proximity phosphor coating to create one virtual white light source for a productive "cone of light"

# **ELECTRICAL**

#### **Power Connections**

- LED connector is a non-screw base luminaire disconnect offering easy installation with the matching Halo 5" H550 Series and 6" H750 Series housings.
- LED Connector meets California Title-24 high-efficacy luminaire requirement for a non-screw base socket, and where required to qualify as a high-efficacy luminaire.
- The included E26 medium screw-base Edison adapter provides easy retrofit of incandescent housings (see Housing Compatibility).

#### **Ground Connection**

 Separate grounding cable included on the module for attachment to the housing during installation.

# **I FD Driver**

- Dimmable driver is a 120 Volt, high efficiency, electronic power supply providing DC power to the LED.
- Driver meets FCC EMI/RFI Consumer Level limits for use in residential and commercial installations.
- Driver features high power factor, low THD, and has integral thermal protection in the event of over temperature or internal failure.

#### **Dimming**

• The Halo RL560 LED module is designed for dimming capability to 10% in normal operation with standard 120V electronic low voltage, LED-Rated, and many incandescent dimmers. The RL560 has dimming capability to 5% with select dimmers with low end trim adjustment. (Consult dimmer manufacturer for dimmer

compatibility and details. Note, some dimmers require a neutral in the wallbox.

#### Warranty

Cooper Lighting provides a five year limited warranty on RL56 LFD.

#### Compliance Labels

- UL/cUL Listed 1598 Luminaire (with listed Halo and All-Pro housings)
- · UL Classified (with other housings - see Housing Compatibility)
- UL/cUL Listed for Damp Location
- UL/cUL Listed for Wet Location Shower Applications
- IP56 Ingress Protection rated
- May be installed in housings in direct contact with air permeable insulation\*\* and combustible material

#### Qualification

- ENERGY STAR® qualified residential and commercial\*
- · Can be used for State of California Title 24 high efficacy luminaire compliance\*
- Can be used for International **Energy Conservation Code** (IECC) high efficacy luminaire compliance

## IC and AIR-TITE™

Certified under ASTM-E283 and listed UL/cUL 1598 with compatible housings, may be used to meet insulated ceiling\*\* and restricted air-flow requirements such as:

- Washington State Energy
- International Energy Conservation Code (IECC)
- New York State Energy Conservation Construction Code (NY-ECCC)
- State of California Title 24 "Recessed Luminaires in Insulated Ceilings."









\*Qualified and compliant, Refer to ENERGY STAR® Qualified Products List and CEC (T24) Appliance Database for listings



RL560WH<sup>†</sup> White




RL560SN<sup>†</sup> **Satin Nickel** 

80CRI 2700K, 3000K and 3500K 90CRI (white only) 3000K and 3500K

> 5-Inch / 6-Inch LED **Recessed Retrofit** Module-Trim

FOR USE IN **INSULATED CEILING** AND NON-INSULATED **CEILING RATED HOUSINGS** 

> **HIGH EFFICACY LED** WITH INTEGRAL **DRIVER - DIMMABLE**





<sup>\*\*</sup> Not for use with housings in direct contact with spray foam insulation.

<sup>†</sup> See ordering information table for available models.

#### RL560WH6827

2700K Source



#### RL560WH6830

3000K Source



#### RL560WH6835

3500K Source




#### RL560WH6930

3000K Source



#### RL560WH6935

3500K Source



### **ENERGY DATA**

#### RL560 Series Energy Data:

(Values at non-dimming line voltage)
Minimum Starting Temp: -30°C (-22°F)
EMI/RFI: FCC Title 47 CFR, Part 18, Class B (Consumer)
Sound Rating: Class A standards
Input Voltage: 120V
Power Factor: >0.90
Input Frequency: 60Hz
THD: <20%
Input Power: 10.5W (RL560WH6827, RL560SN6827, RL560WH6930, RL560WH6935)
Input Power: 9.4W (RL560WH6830, RL560SN6830, RL560WH6835)
Input Current: .15A

Maximum IC (Insulated Ceiling) Ambient Continuous Operating Temperature: 25°C (77°F)

Maximum Non-IC Ambient Continuous Operating Temperature 40°C (104°F)

## RL560SN6827

2700K Source

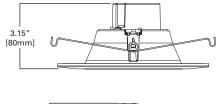


## RL560SN6830

3000K Source



# **DIMENSIONS**







# ORDERING INFORMATION

**SAMPLE NUMBER:** RL560WH6827 Complete unit includes a RL560 Baffle-Trim LED Module and a 5" and 6" compatible housing, ordered separately.

RL56 Series	Accessory (order separately)
80 CRI RL560WH6827= 5"/6" Retrofit Baffle - Trim LED Module, 83CRI, 2700K, Matte White RL560SN6827= 5"/6" Retrofit Baffle - Trim LED Module, 83CRI, 2700K, Satin Nickel RL560WH6830= 5"/6" Retrofit Baffle - Trim LED Module, 83CRI, 3000K, Matte White RL560SN6830= 5"/6" Retrofit Baffle - Trim LED Module, 83CRI, 3000K, Satin Nickel RL560WH6835= 5"/6" Retrofit Baffle - Trim LED Module, 83CRI, 3500K, Matte White  90 CRI RL560WH6930= 5"/6" Retrofit Baffle - Trim LED Module, 92CRI, 3000K, Matte White RL560WH6935= 5"/6" Retrofit Baffle - Trim LED Module, 92CRI, 3500K, Matte White	RL56CLIP=Replacement kit of 5" and 6" Friction Clips for retrofitting into an existing housing without torsion spring receiving brackets. (One set of clips included with the unit.)  OT400P=Oversize Flat White Metal Trim Ring 6" I.D. x 9-1/4" O.D. (ring slips behind RL560 ring, in stepped configuration)  OT403P=Oversize White Plastic Trim Ring 6" I.D. x 8" O.D. (ring slips behind RL560 ring, in stepped configuration)  TRM690WH=Oversize Matte White Metal Trim Ring. Designed for RL560 ring to inset into oversize ring for an even (non-stepped) trim surface  HE26LED=Replacement screw base adapter (one included with unit)

# HOUSINGS - Halo and All-Pro UL Listed Compatibility

# **Compatible Halo LED Housings with LED luminaire connector (high-efficacy compliant)**

	Recessed Can Size	Catalog Number	Description
5	5"	H550ICAT	5" LED, Insulated Ceiling, AIR-TITE, New Construction Housing
	9	H550RICAT	5" LED, Insulated Ceiling, AIR-TITE, Remodel Housing
HALO		H750ICAT	6" LED, Insulated Ceiling, AIR-TITE, New Construction Housing
		H750RICAT	6" LED, Insulated Ceiling, AIR-TITE, Remodel Housing
	GII	H750T	6" LED, Non-IC, AIR-TITE, New Construction Housing
	6"	H750RINTD010	6" LED, Non-IC, AIR-TITE, Remodel International Housing, 0-10V DC Dimming
		H750TCP	6" LED, Non-IC, New Construction/Remodel Chicago Plenum Housing
		H2750ICAT	6" LED, Shallow, Insulated Ceiling, AIR-TITE, New Construction Housing

# **Compatible Halo Incandescent E26 Screwbase Housings**

		H5ICAT	5" Insulated Ceiling, AIR-TITE New Construction Housing
		H5RICAT	5" Insulated Ceiling, AIR-TITE Remodel Housing
	5"	H5T	5" Non-IC, New Construction Housing
	9	H5RT	5" Non-IC, Remodel Housing
		H5TM	5" Non-IC, New Construction Housing (metric version - Canada)
		H25ICAT	5" Shallow, Insulated Ceiling, AIR-TITE New Construction
		H7ICAT	6" Insulated Ceiling, AIR-TITE New Construction Housing
		H7RICAT	6" Insulated Ceiling, AIR-TITE Remodel Housing
		H7ICT	6" Insulated Ceiling, New Construction Housing
		H7RICT	6" Insulated Ceiling, Remodel Housing
		H7ICATNB	6" Insulated Ceiling, AIR-TITE New Construction Housing, No Socket Bracket
HALO		H7ICTNB	6" Insulated Ceiling, New Construction Housing, No Socket Bracket
HALO		H7T	6" Non-IC, New Construction Housing
		H7RT	6" Non-IC, Remodel Housing
	6"	H7TNB	6" Non-IC, New Construction Housing, No Socket Bracket
	0	H7TCP	6" Non-IC, Chicago Plenum, New Construction/Remodel Housing
		H7UICT	6" Insulated Ceiling, Universal New Construction Housing
		H7UICAT	6" Insulated Ceiling, Universal, AIR-TITE, New Construction Housing
		H27ICAT	6" Shallow, Insulated Ceiling, AIR-TITE New Construction Housing
		H27RICAT	6" Shallow, Insulated Ceiling, AIR-TITE Remodel Housing
		H27ICT	6" Shallow, Insulated Ceiling, New Construction Housing
		H27RICT	6" Shallow, Insulated Ceiling, Remodel Housing
		H27T	6" Shallow, Non-IC, New Construction Housing
		H27RT	6" Shallow, Non-IC, Remodel Housing



#### **Halo LED Retrofit Enclosures**

HALO	-0 6"	ML7BXRFK	6" Retrofit Enclosure, Non-IC, BX Whip
HALU		ML7E26RFK	6" Retrofit Enclosure, Non-IC, E26 Screw base Interface

# **Compatible All-Pro Incandescent E26 Screwbase Housings**

	Recessed Can Size	Catalog Number	Description
	5"	EI500AT	5" Insulated Ceiling, AIR-TITE New Construction Housing
		EI500RAT	5" Insulated Ceiling, AIR-TITE Remodel Housing
		ET500	5" Non-IC, New Construction Housing
		ET500R	5" Non-IC, Remodel Housing
		EI700AT	6" Insulated Ceiling, AIR-TITE New Construction Housing
		EI700RAT	6" Insulated Ceiling, AIR-TITE Remodel Housing
		El700	6" Insulated Ceiling, New Construction Housing
All-Pro		EI700R	6" Insulated Ceiling, Remodel Housing
		EI700ATNB	6" Insulated Ceiling, AIR-TITE New Construction Housing, No Socket Bracket
All-110		EI700NB	6" Insulated Ceiling, New Construction Housing, No Socket Bracket
	6"	EI700U	6" Insulated Ceiling, Universal New Construction Housing
		EI700UAT	6" Insulated Ceiling, Universal, AIR-TITE, New Construction Housing
		ET700	6" Non-IC, New Construction Housing
		ET700R	6" Non-IC, Remodel Housing
		El2700AT	6" Shallow, Insulated Ceiling, AIR-TITE New Construction Housing
		El2700	6" Shallow, Insulated Ceiling, New Construction Housing
		El2700R	6" Shallow, Insulated Ceiling, AIR-TITE Remodel Housing
		ET2700	6" Shallow, Non-IC, New Construction Housing
		ET2700R	6" Shallow, Non-IC, Remodel Housing

# **HOUSINGS** - UL Classified for retrofit compatibility

RL560 is UL Classified for retrofit in the following 5" and 6" recessed housings:

Juno®	IC22, IC22R, IC22W, IC22S, IC23, IC23W, IC21, IC21R, IC2, TC2, TC2R, IC20, IC20R, IC25, IC25R, IC25W, IC25S, TC20, TC20R		
Capri Lighting	CR1, PR1, QL1, R9ASIC, R5*		
Lightoliou <sup>®</sup>	1104lCS*, 1104lCR*, 1104SlC*, 1104SlCR*, 1004lCS*, 1004lCR*, 1004SlC*, 1004SlCR*		
Lightolier®	1104ICX - Requires installation of ML7RAB retrofit adapter band accessory (not included).		
Progress® Lighting	P87-AT*, P86TG		
Lithonia Lighting®	L7X, L7XP		
Thomas® Lighting	PS1, R9ASIC/PS9RM		
Prescolite®	IBXS		
<b>Commercial Electric™</b>	C7ICA (H3), H18		
Elco Lighting®	(HL7ICA) EL7ICA		

<sup>\*</sup>Requires replacement of torsion springs with included friction clips (accessory replacement kit: RL56CLIP).

Juno®, Capri Lighting, Lightolier®, Lithonia Lighting®, Thomas® Lighting, Elco Lighting®, Progress® Lighting, Prescolite® and Commercial Electric™ and their product brand names, where identified above, are tradenames or trademarks of each respective company and Cooper makes no representations on these trademarks.

